WI Mycobacteriology Laboratory Survey






0



TB Laboratory Self-Assessment Tool



- Public Health Lab
- Clinical Lab
- Commercial Lab

https://www.aphl.org/programs/infectious_disease/tuberculo sis/Pages/Self-Assessment-Tool.aspx

TB Laboratory Self-Assessment Tool

- General Specimen Collection and Handling
- Safety
- General Laboratory Practice
- Smears from Clinical Specimens
- Public Health and Epidemiology
- Specimen Processing and Decontamination
- Inoculation and Growth Detection
- Susceptibility Testing
- Direct Detection



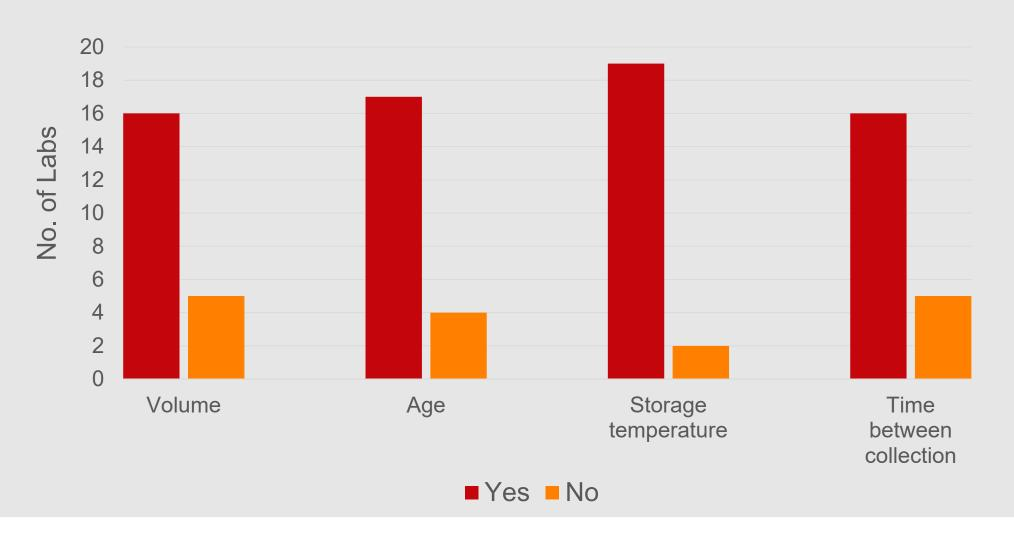


Does your laboratory have written specimen collection and rejection criteria for AFB smear/culture specimens for:

- Volume of specimen
- Age of specimen
- Storage temperature of specimen
- Minimum time between collection of sputum specimens



Collection/Rejection Criteria

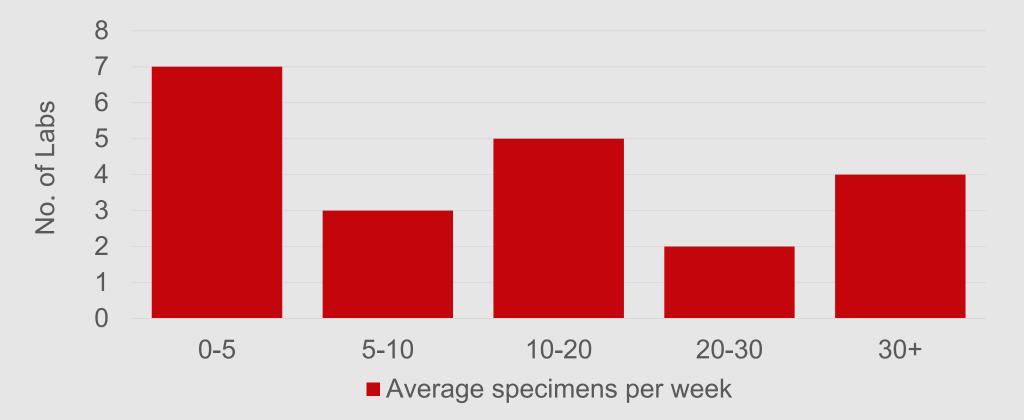




On average, how many specimens does your laboratory process per week?



On average, how many specimens does your laboratory process per week?






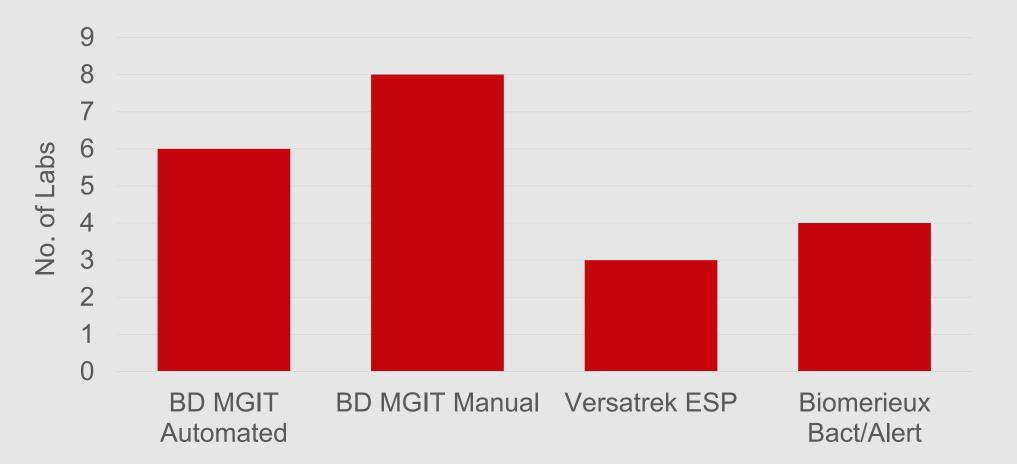
QA program for AFB smear results

- Participation in multiple proficiency programs
- Internal proficiency testing or competency programs
- Blind review of 20% or more of AFB-stained smears by a supervisor or other employee
- Monitoring for a change in smear positivity rates
- Monitoring for smear/culture correlation

What broth culture system is your lab using?



What broth culture system is your lab using?





Do you use fluorescent, non-fluorescent or a combination of staining methods for primary specimen smears?





Do you use fluorescent, non-fluorescent or a combination of staining methods for primary specimen smears?

- All 21 labs are using fluorescent staining methods for primary smears!
 - 5 labs confirm with non-fluorescent stain

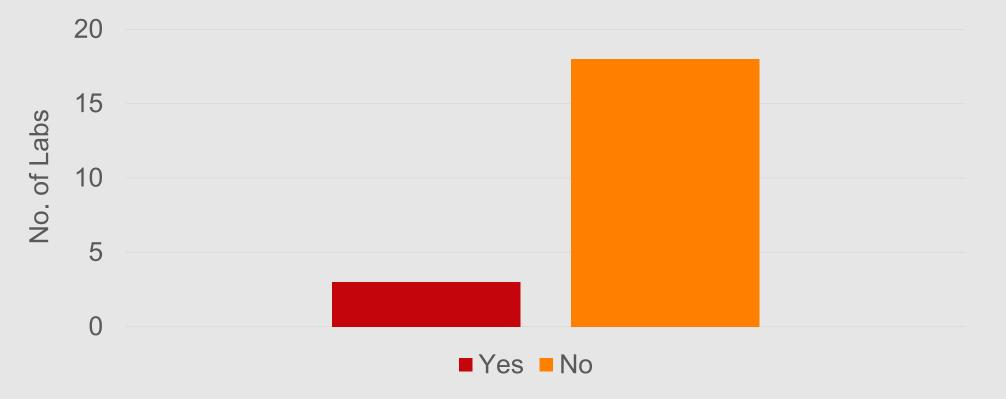




Does your laboratory include a negative control with each batch of specimens processed for culture?



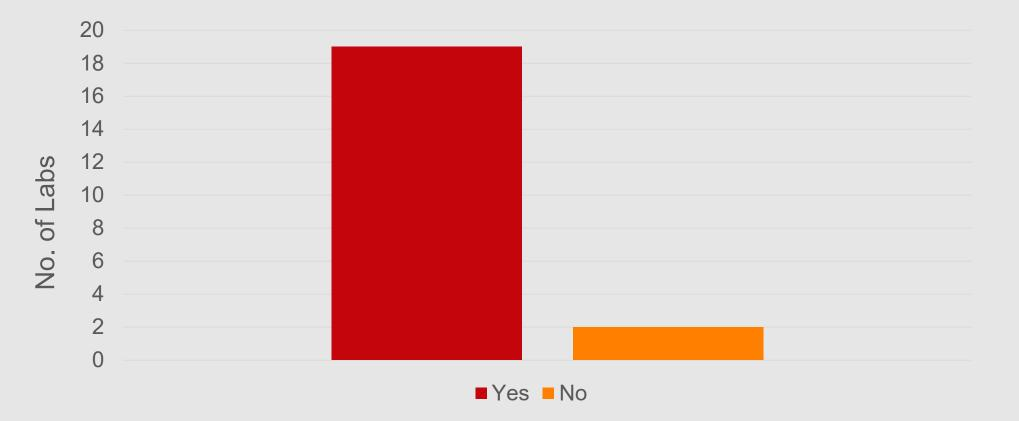
Does your laboratory include a negative control with each batch of specimens processed for culture?



Does your laboratory use respiratory protection when performing AFB work?



Does your laboratory use respiratory protection when performing AFB work?





Considerations for use of respirators

- Laboratory risk level
 - Low
 - Moderate
 - High



- Factors that increase the risk of infection
 - Opening and manipulating positive culture vials
 - Preparing smears from positive cultures
 - Potential for spill or broken culture containers
 - High positivity rate for MTBC

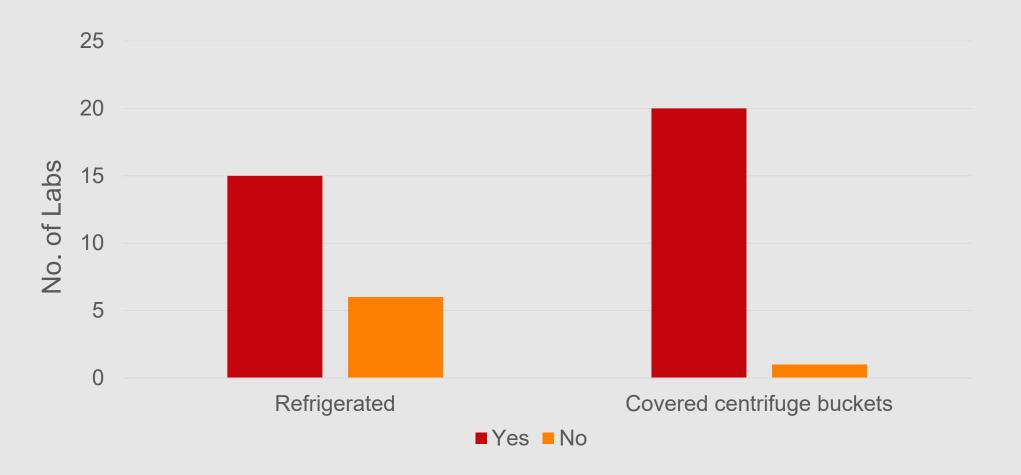
High-risk TB laboratories (TB-containment laboratories) - Tuberculosis Laboratory Biosafety Manual - NCBI Bookshelf (nih.gov)



Centrifuge questions:

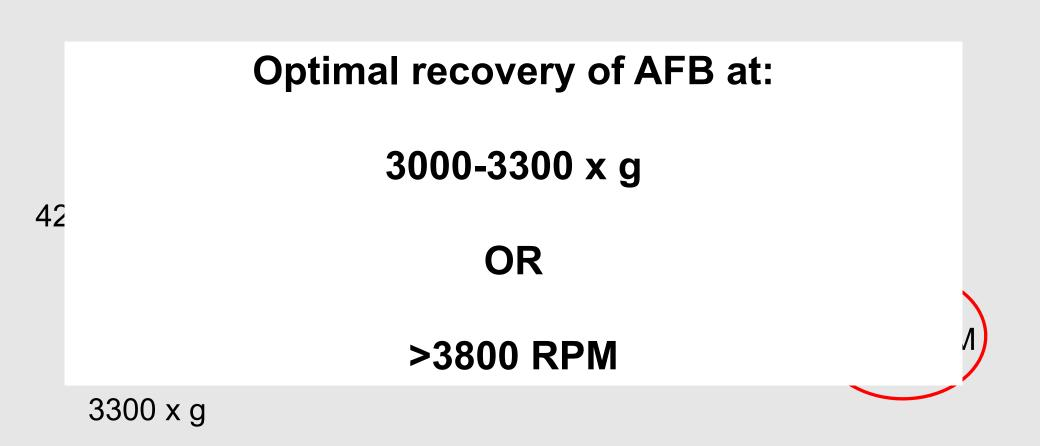
- Does your laboratory use a refrigerated centrifuge?
- Does your laboratory have aerosol resistant buckets (covered centrifuge buckets)?
- What speed do you use to centrifuge your AFB samples?

Centrifuges:



Centrifuge speed:

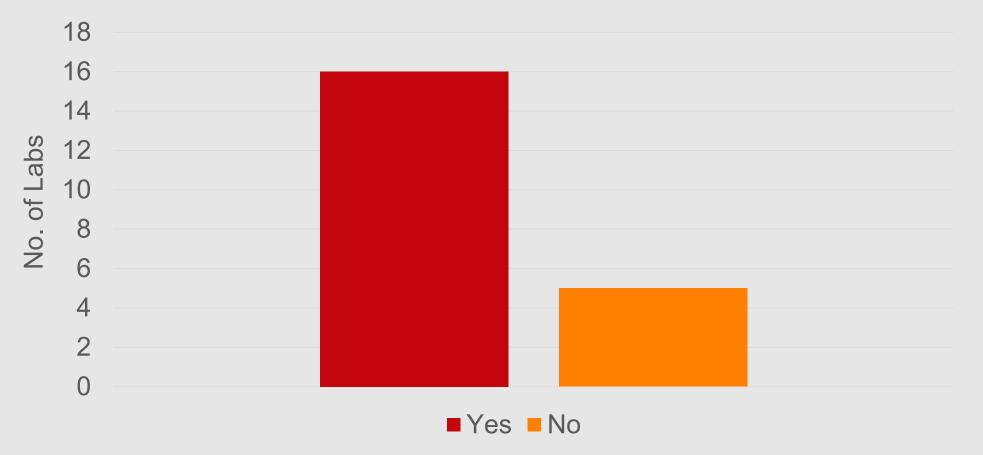




Does your laboratory decontaminate all waste before it leaves the mycobacteriology area?



Does your laboratory decontaminate all waste before it leaves the mycobacteriology area?

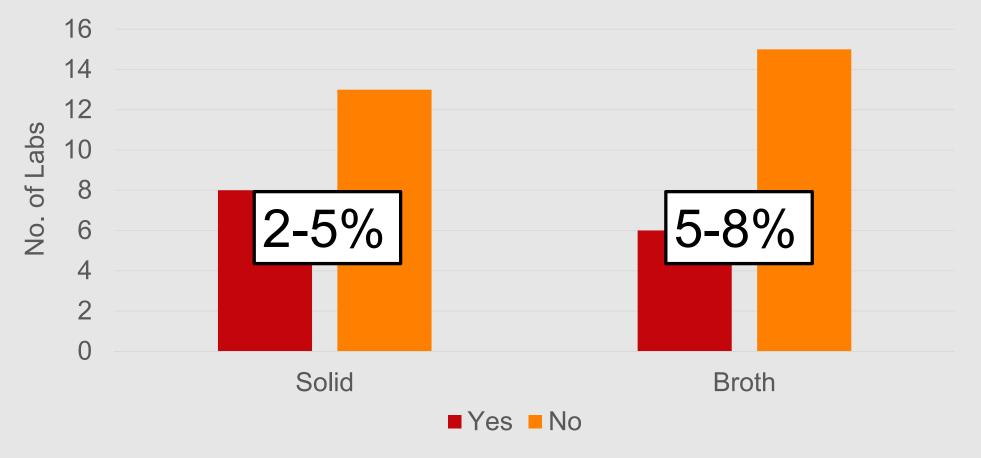


Does your laboratory monitor contamination rates of solid and broth media?






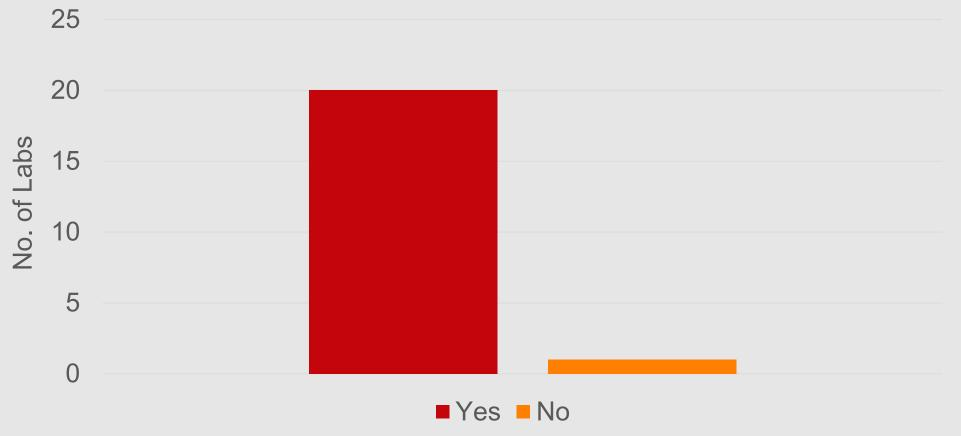
Does your laboratory monitor contamination rates of solid and broth media?



Does your laboratory reprocess contaminated () cultures?



Does your laboratory reprocess contaminated cultures?



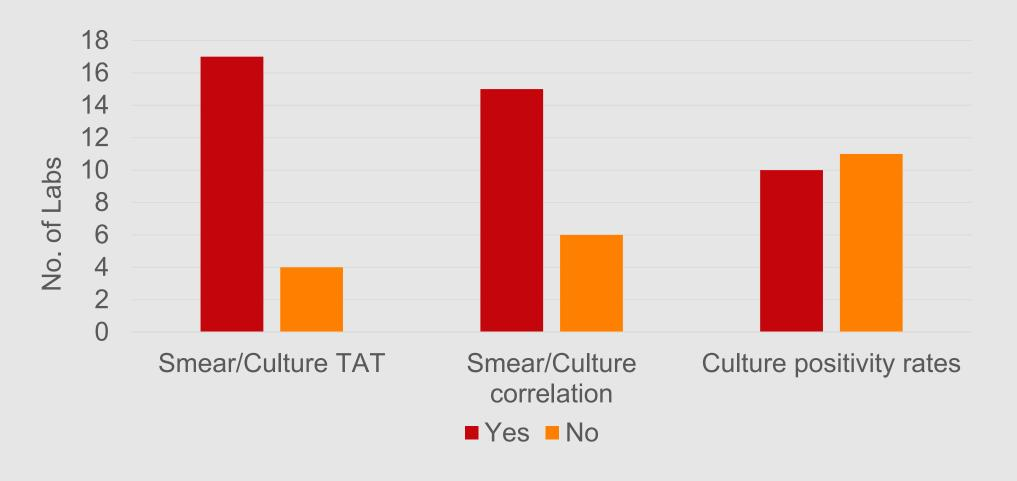


Does your laboratory monitor:

- Turn-around times for smear and culture reporting?
- Smear/culture correlation data?
- Culture positivity rates?



Does your laboratory monitor:





Resources:

- WSLH!
- APHL: Tuberculosis Page
 - <u>https://www.aphl.org/programs/infectious_disease/tuberculosis/Pages/default.aspx</u>
 - Self-assessment tool
 - Mycobacteriology Training Modules
 - Fact Sheets
 - Guidelines and Best Practices
- CDC: Tuberculosis Page
 - https://www.cdc.gov/tb/default.htm
 - False Positive Investigation Toolkit
 - Guidelines
 - Data & Statistics



Contact Info:

Laura Louison, Microbiologist Supervisor 608-224-4328 Laura.louison@slh.wisc.edu

Nathan Simon, TB Laboratory Program Coordinator 608-224-4265

Nathan.simon@slh.wisc.edu



Questions?

